

Industrial

INDUSTRY.2-018-112



Application

- Loading/unloading ramps
- Industrial estates & warehouses
- Railway platforms
- Yards & parks
- Parking lots & petrol stations

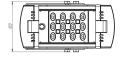
Key Features

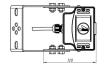
Weather-resistant powder-coated aluminum housing High-efficacy white LEDs from Osram Double protection of LEDs for continuous operability

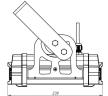
No loss in lumen output due to water and dust proof LED modules

Integrated surge protection up to 10kV (optional) Input voltage up to 305V

No specific requirements for disposal No light flicker harmful for eyes







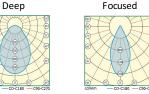
Product details

Wattage, W 18 Replacement wattage 50W mercury fluor. 35W mercury MH Voltage, VAC / Frequency, Hz 230/50 Power factor 0.95 Luminous flux, lm: 4,700 - 6,500 K 2.000 $3,500 - 4,600 \, \text{K}$ 1,800 Efficacy, Im/W 100-110 CRI. Ra 70,80,90 Number of LEDs, pcs 12 x 1.2W Ingress protection rating, IP 65 Operating temp. range, °C -45 to +50Lifetime of a luminaire, hours >50,000 Electrical safety classification Wire section, mm² 3×0.75









Customization

Weight, net / gross, kg

Dimensions, LxWxH, mm

Wattage Beam angle Housing colour



1.6 / 1.8

230 x 123 x 128